
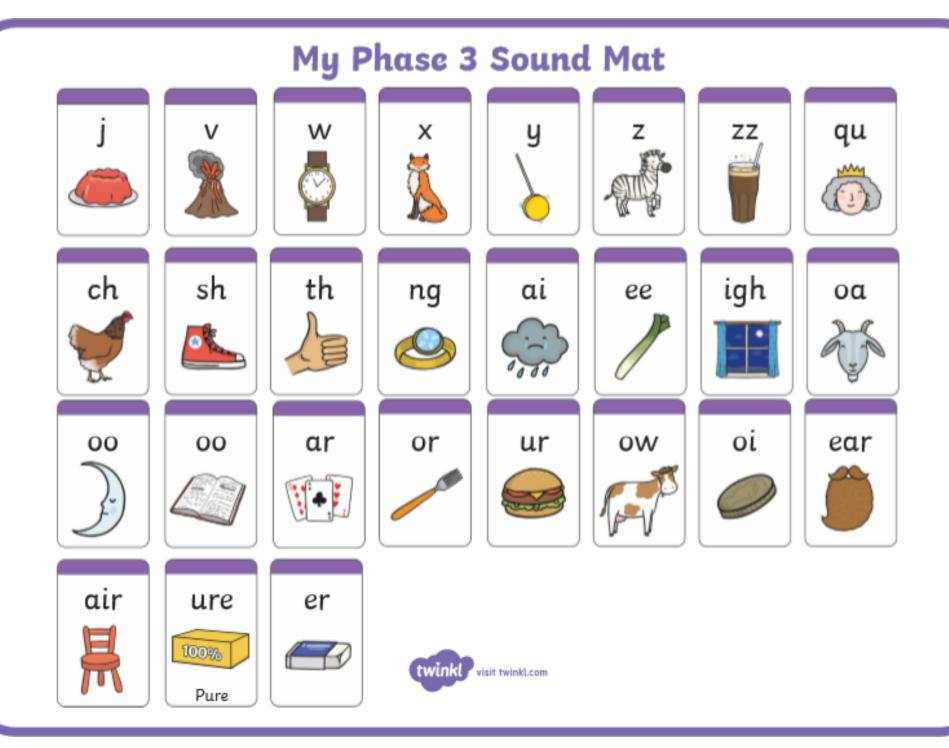
<u>Reception Lesson Plan</u>

<u>Wednesday 10th</u> June 2020

	9:00am- 9:30am	9:30- 10:00 am	10:00-10:30am	10:30-11:30am	11:30 - 12:30	12:30-1:30pm	1:30-2:00pm	2:00-3:00pm
	Morning PE	Break	Phonics	Maths	pm Lunch	Topic/Creative	Handwriting	Sing songs/Story time
Monday	Joe Wicks Morning Exercise Click on the link below to access the workout. <u>https://www. youtube.com</u> / <u>user/thebod</u> ycoach1/vide OS	Break	Children to go through their phase 2 and phase 3 sounds. Say the sound out loud. Try timing yourself, how long did it take you? (See sound mat below). Click on the link below and sing along. <u>https://www.youtube.com/watch?v=R</u> 087IYrRpgY Use the worksheet below to practise your phase 3 tricky words. You can write these on plain paper.	Click on the link below and count to 20. Join in with the actions. https://www.youtube.com/ watch?v=0VLxWIHRD4E Use the worksheet below to complete the addition shape sentences. Can you count how many numicons you can see altogether. Children can write their answers on plain paper if you do not have a printer.	Lunch	Children to design their very own sunglasses using the template below.	Click on the link below to access handwriting letters. <u>http://www.literactive.</u> <u>com/Download/live.as</u> <u>p?swf=story_files/lette</u> <u>r_formation_US.swf</u> On paper can you write the words: See Was Me Day And She He	Click on the link below to listen to the story. <u>https://watch.vook</u> <u>s.com/free-</u> <u>access/videos/a-</u> <u>sick-day-for-amos-</u> <u>mcgee</u>

My Phase 2 Sound Mat







Phase 3 Tricky Words









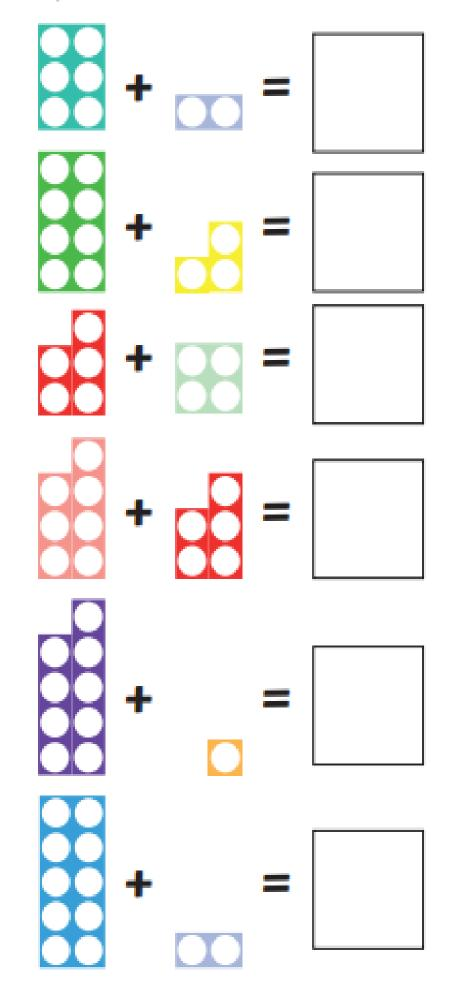


Look - Say - Cover - Write - Check

Look and Say	Look, say and write	Cover and write
he		
she		
we		
me		
be		
was		
you		
they		
all		
are		
my		
her		

Number Shape Addition to 20

Use the number shapes to work out the answers to each addition question.



Design Your Own Sunglasses

