Reception Lesson Plan

Monday 18th May 2020

Dear All,

Thank you for your continued support. Feel free to contact us via email at <u>WDV.EYFS@OasisWoodview.Org</u> for requests for a specific topic of work, any concerns accessing the work or just for a general chat.

Kind Regards,

The Reception Team.


Please find below some useful websites-

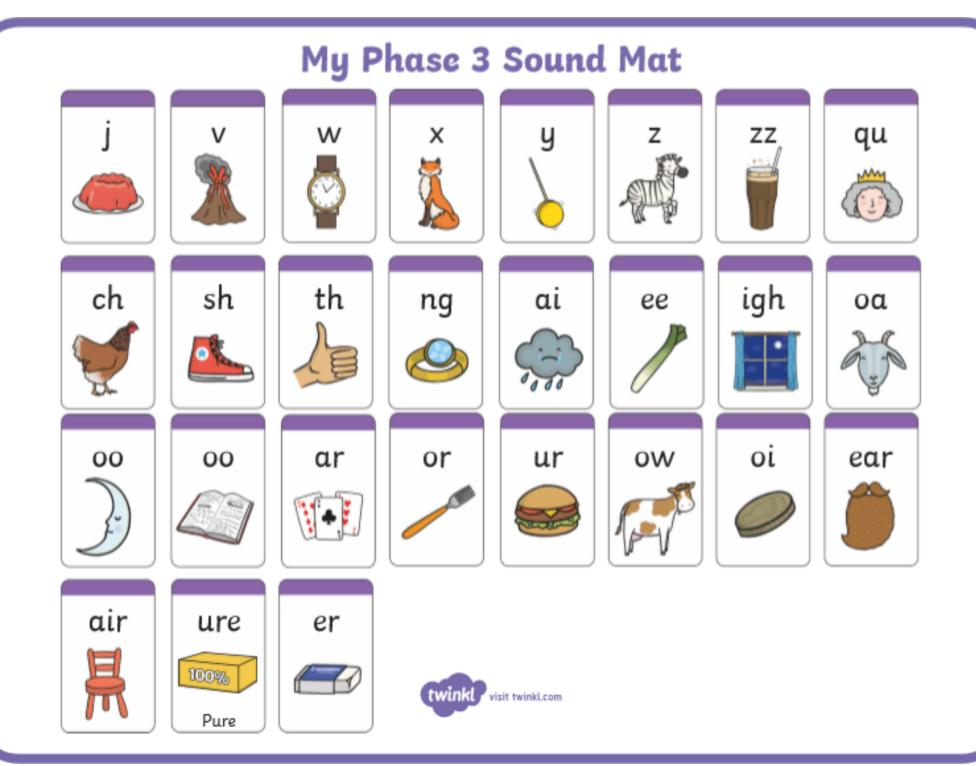
- Letter and sounds website with live sessions everyday at 10am: https://wandleenglishhub.org.uk/lettersandsounds/reception
- Phonics play free subscription: Username- march 20 Password- home <u>https://www.phonicsplay.co.uk/#</u>
- Oak National Academy: https://www.thenational.academy/onlineclassroom/reception#subjects
- Hamilton Trust: <u>https://www.hamilton-trust.org.uk/blog/learning-home-packs/</u>
- Oxford Owl Phonic Ebooks: Make a free account to access the books. <u>https://www.oxfordowl.co.uk/for-home/find-a-book/library-</u> page?view=image&query=&type=book&age_group=Age+4-<u>5&level=&level_select=&book_type=&series</u>=
- Phonic Ebooks: Username- <u>parents@harpercollins.co.uk</u> Password- Parents20!


<u>Reception Lesson Plan</u>


Monday IIth May 2020

	9:00am- 9:30am	9:30- 10:00	10:00-10:30am	10:30-11:30am	11:30 -	12:30-1:30pm	1:30-2:00pm	2:00-3:00pm
		am			12:30 pm			
	Morning PE	Break	Phonics	Literacy	Lunch	Topic/Creative	Handwriting	Sing songs/Story time
Monday	Joe Wicks Morning Exercise Click on the link below to access the workout. <u>https://www. youtube.com</u> / <u>user/thebod</u> ycoach1/vide OS	Break	Children to go through their phase 2 and phase 3 sounds. Say the sound out loud. Try timing yourself, how long did it take you? (See sound mat below). Today you are going to recap the sounds oi, ow and ear. Click on the link below to watch the lesson and join in! https://www.yout ube.com/watch?v =jMqSiYfT83M Challenge: • Can you think of a sentenc e with that word?	 Today we are going to read a new book. This book is called 'Snail Trail'. Before listening to the story. Tell the children the snail is going to go on a journey. Can you predict where you think the snail might go? Come up with different ideas with your child. Now you can listen to the story. Click on the link below to watch the phonic fairy read the story 'Snail Trail'. https://www.youtube.com/watch?v=XsCgl6D obN4 Children to talk about what happened in the story? Where did the snail go? Can you recall his journey step by step? Activity: Cut out the snail using the template below. You could draw the snail on plain paper for your child to cut around. Colour in the snail. Draw a picture of the snail's journey step by step on paper. Children to use the snail to verbally retell the story at the end. Challenge: Children to write sentences about where the snail went. 	Lunch	Today you are going to make a snail trail obstacle course! Adults and children to use household items or toys to make an obstacle course in your house or outside. You can use: Cushions/pillows. Bedsheets Toys Laundry basket Empty boxes Table's children could go under. Once you have made your obstacle course, talk about how snail's move. Do snail's move fast or are they really slow? Can you show me how to move like a snail? Children to do the obstacle course moving slow like a snail. To make it fun you could time your child using a stopwatch on your phone. How long did it take you to complete the obstacle course?	Click on the link below to access handwriting letters. http://www.literactive. com/Download/live.as p?swf=story files/lette r formation US.swf Children to practise writing letters they struggle with. Trace, write and draw each word. • bat • sun • dog • bus • cat • wig • map	Yoga! Click on the link below to join in with the Yoga session. Have fun and enjoy © https://www.youtube .com/watch?v=pT-s1- phgxs















ROSS MOTOR BSTACLE COURSE BALANCE

Mommy Labs | www.mommy-labs.com