
Reception Lesson Plan

Tuesday 7th July 2020

	9:00am- 9:30am	9:30- 10:00 am	10:00-10:30am	10:30-11:30am	11:30- 12:30p m	12:30-1:30pm	1:30-2:00pm	2:00-3:00pm
	Morning PE	Break	Phonics	Literacy	Lunch	Topic/Creative	Handwriting	Sing songs/Story time
Tuesday	Joe Wicks Morning Exercise. Choose a video and join in. https://www w.youtube.c om/user/th ebodycoach 1/videos	Brea k	Children to go through their phase 2 and phase 3 sounds. Say the sound out loud. Try timing yourself to see how long it took to recall all the sounds. Try and beat your score in tomorrow's phonics lesson. (See sound mat below). Choose an activity from the worksheets below to complete each day. One worksheet per day.	Click on the link below to listen to the story "The Tiger Who Came to Tea". https://www.youtube.com/watch?v=SsXtqJp8Az8 Can you act out the story with a family member? I want you to pretend you are the hungry tiger. WDV.EYFS@oasiswoodview.org or you can upload it onto class Dojo.	Lunch	Can you help your family to cook some food? What are you going to cook? Why? How much are you going to cook? Adults to support. You are going to cook for the tiger.	Choose a few words from the reception word list below and have a go at writing them across your page. Make sure letters are formed correctly. If children are struggling, use a highlighter and get your child to trace over it.	Click on the link below to listen to the story. https://www.youtube.com/watch?v=LS IffGRFUyY You can have a go at reading it too if you want to challenge yourself.

My Phase 2 Sound Mat





My Phase 3 Sound Mat

ZZ

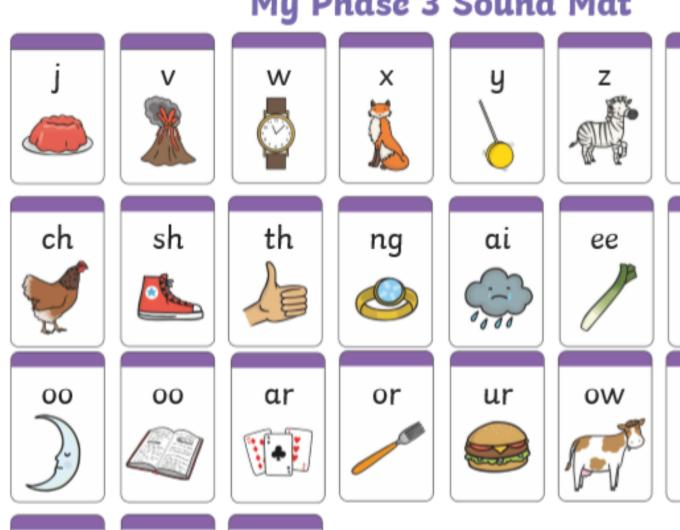
igh

οi

qu

οα

ear







ure



Pure







Sentence Substitution

Swap the underlined word with a word in the box to change the sentence.

Carl sat down on the carpet.

The sheep are in the shed.

I can see a toad on the road.

She has had lots of books.

They might meet in the town.

pool goats moon boots farmyard chair fish car

Word and Picture Matching



cobweb



exit



zigzag



quack



moth

Word and Picture Matching



liquid



chicken



shed



fish



• shell

Caption Handwriting

looking at books

Trace the caption.
<u>looking at books</u>
Write the caption using the guides below.
Can you write the caption on your own?

Read and Draw

Read the words and draw the pictures.

light

coat

road

boot

Caption Handwriting

digging in the soil

Trace the caption.
digging in the soil
Trace the caption.
digging in the soil
Write the caption using the guides below.
Write the caption using the guides below.
Write the caption using the guides below.
Write the caption using the guides below. Can you write the caption on your own?

Spot the Digraph

Colour in all the things that have ng in them.



Read and Draw

Read the words and draw the pictures.

moon foot

book hook

Pictures and Captions Matching

Draw lines to match the pictures to the captions.



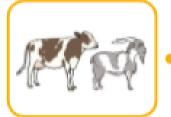
boats on the river



tools in the shed



a goat and a cow



fish and chips on a dish

Missing Trigraphs

Fill in the missing trigraph by choosing from the box below.



ch __ _ _



b __ _ d



l _ _ _ tning



ure igh ear air

Reception Lesson Plan Tuesday 7th July 2020

These are the 45 words that children should be able to read and write by the end of the Reception year.

I	you	the
go	day	of
come	was	we
went	look	this
up	are	dog

me	like	going
big	she	and
they	my	see
on	away	mum
it	at	play

no	yes	for
а	dad	can
he	am	all
is	can	get
said	to	in